PRISMA Promoting Rural Income through Support for Markets in Agriculture





Australian Government Department of Foreign Affairs and Trade

MIS Soft Launching

January 23, 2017

MIS Vision



- Data aggregation for reporting
- Common platform for 4 projects

CF -

Corporate

Functions

PMF - Phase

3 • Advanced data

PMF - Phase 2

• Users effectively work with the

• Robust portfolio

monitoring

• Integration of

intervention

operational &

system

areas

management &

system!

- analysis & display
- Knowledge sharing
- Automation of processes





PMF - Phase 1 (up to Sep 2016)

 \rightarrow Focus: aggregating numbers across the projects in a structured database (e.g. DFAT, MTR)

e-ISD (MS Access-based)

- Form
- Data migration (intervention)
- Checking for data and information ightarrow accuracy

Reports

• Export to Excel tables \rightarrow KPIs, ADRs, VfMs

Power BI

- Data aggregation
- Graphs







PMF – Phase 2 (up to Jul 2017)

→ Focus: Emphasizing on the use of data for daily management & strategic decision making (check by SRP visits: Feb & Jul 2017)

Corporate Functions [CF]

- TIRTA-PRISMA integration system
- Advanced financial reporting (Budget vs Actual; running vs posted actual; whole of life budget) to the whole team (budget holders)
- Analysis of personnel costs, travel costs per intervention

Project Management Functions [PMF]

- Finalizing & migrating to Portfolio Management Tool (e-ISD & QMT) using MS Access
- User-friendly display of intervention-related data (incl. costs) using Power BI
- Document Centre with advanced search function using SharePoint
- User training on the new applications
- Request: Portfolio Planner for TIRTA

Others

- Website connected to database of numbers / results
- User-friendly display of adminrelated data (incl. costs) using Power BI







PMF - Phase 3 (up to Dec 2018)

 \rightarrow Focus: refining the applications and developing new features

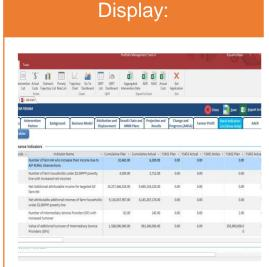
Technical documentation using Wiki
Integration of CAPI (Computer-Assisted Personal Interview) for survey (MRM)
Interactive map of commodities and locations
Re-design of CGMS (Contract and Grant Management System)
Natural query language (OLAP Cube)







Improvements since the last UAT

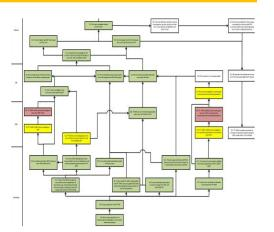


- A new tab displaying Key indicators
- Automatic display of districts with possible overlaps

Data storage:



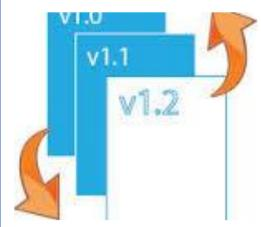
- Simpler Partner classification
- Multiple institutions in 1 contract
- Special tag for Impact Assessment Survey



Results Chain & MRM Plan:

- Drop down options on the PIC column
- Addition of "Sustainability" group
- Status codes for each RC box

Version Control



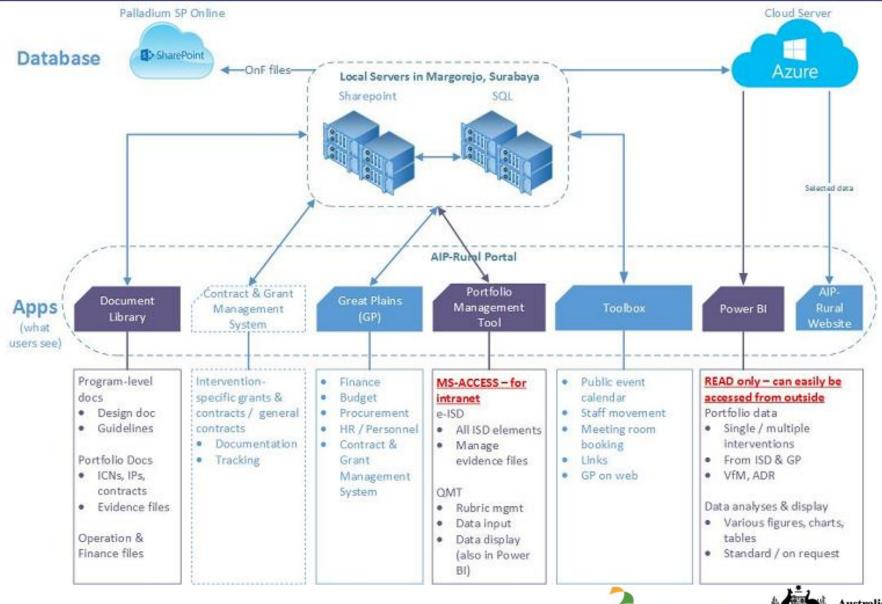
- Log
- Data snapshot/ retrieval per edit date







MIS Architecture







Kementerian PPN/ Bappenas

Document Center – 5 Key Features











Department of Foreign Affairs and Trade

Project Management Tools – 5 Key Features



Instant roll-out of new ISD versions



Information stored in structured database

• Easy to retrieve important figures



Easier Quality Assurance process

- Validation rules
- Completeness check



Version control • Log

- Lock
- Snapshot



Systematic storage of evidence files







Power BI – 5 Key Features

